

Sales

INSPIRE | ENRICH | MOTIVATE







A well trained and empowered team can deliver exceptional results for your brand. By creating a safe and inclusive environment, your team will feel **supported** and **empowered** to discover new and exciting ways of thinking about their role and their contribution to the **success** of your company.

Through creative workshops, coaching and mentoring, we will inspire, enrich and **motivate** your team to build lasting success and work with a clear strategy that is **efficient** and fun.





Top Deck Consultancy offers wholesale and retail support to help brands **increase** their retail portfolio, both in the UK and internationally.

We introduce the brand to new markets and business partners, negotiate contracts and margins as well as supporting marketing and launching into new doors. We work with the brand and business partners to **drive** sell through by training, business analysis and on going marketing support.



## UK AND INTERNATIONAL WHOLESALE

Areas we are able to support your business in:

DISTRIBUTION MANAGEMENT LAUNCHING NEW LOCATIONS

PROFITABILITY ANALYSIS AND NEGOTIATING MARGINS, TERMS AND CONDITONS







DEVELOPING EXISTING
CHANNELS

SELL IN AND SELL THROUGH







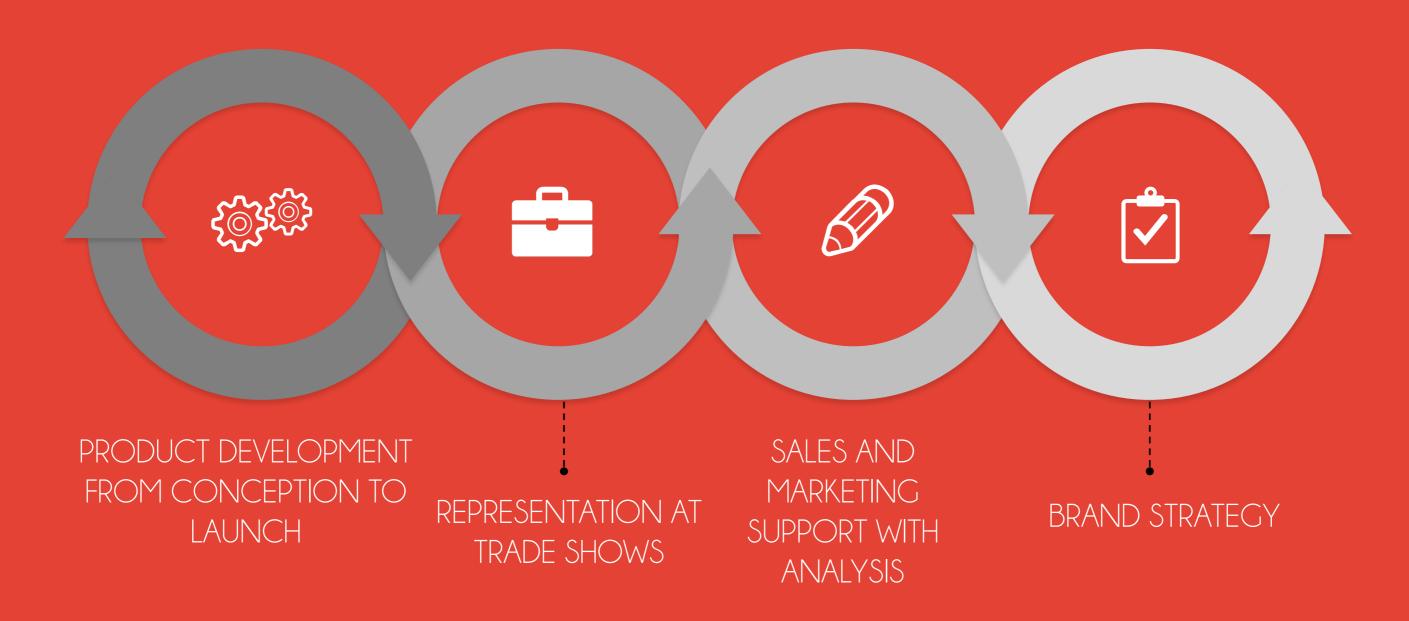
## UK DISTRIBUTION





# DIRECT SALES

We are able to cover the following:





## RETAIL EXPANSION

Top Deck Consultancy will provide store development in the UK and Globally.




00000

Identifying the best locations for you brand.




00000

Introductions to store planners and fitters.



00000

Project management of the store opening / refit from start to end.



00000

Recruitment support.



00000

Team / brand pre opening training.

# PROJECT MANAGEMENT

Top Deck Consultancy offer the following support in the retail sector:



Creation of the customer experience



Attracting key nationalities





Improving current operational practices



Retail standards



Staff planning

This is not an exhaustive list, so if you have a requirement that is not listed above, please contact us.



### **OUR TEAM**

**ZOE BUSS** 

**FOUNDER** 

**RAY HIGSON** 

COMMERCIAL DIRECTOR

SAPHARI ARAHOU-ATHMANI

BRAND DEVELOPMENT EXECUTIVE

JANE NIESLER

NEW BUSINESS DEVELOPMENT EXECUTIVE

#### **CONTACT** US

TOP DECK CONSULTANCY LTD 20-22 WENLOCK ROAD

LONDON

N1 7GU

(+44) 7968 100 529

INFO@TOPDECKCONSULTANCY.COM WWW.TOPDECKCONSULTANCY.COM

### KEEP CONNECTED



TOP DECK CONSULTANCY LTD



@TOPDECKCONSULTANCY



in TOP DECK CONSULTANCY



WWW.TOPDECKCONSULTANCY.COM

INFO@TOPDECKCONSULTANCY.COM